



Avdantages of powder / liquid

- Flexible and economical.
- Adapt the consistency based on the procedure.
- Can easily be mixed to a nice creamy consistency.

Technical Data			
Mixing ratio Powder / liquid (by weight)	2/1	2.6/1	3/1
Working time (23 °C / 73 °F)	3 min	2 min	1 min
Next clinical step after	5 min	5 min	5 min

Avdantages of OptiCaps®

- Easy handling and reproducible.
- Nice creamy consistency: fast and consistent.

Technical Data	
Mixing time (23 °C / 73 °F)	30 sec
Working time (23 °C / 73 °F)	2 min
Next clinical step after	5 min

Due to MTA, good long term prognosis.

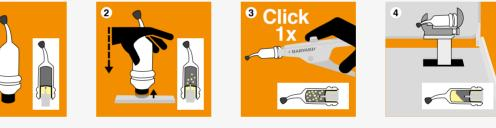






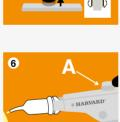
- 1. Initial situation: Damaged root canal wall and demineralized bone.
- 2. After treatment: Root canal perforation sealed with Harvard MTA Universal.
- 3. After one year: Perfect seal of the application areas.
 - New remineralized bone and better retention of the tooth.

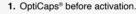
Click before you mix. Instructions for activating and mixing Harvard OptiCaps®





1





- 2. Activation: press the plunger to the end into the capsule.
- 3. Insert the OptiCaps® into the applier and click
- once to standardize. 4. Mix the OptiCaps®.
- 5. Insert the OptiCaps[®] into the applier. Remove the pin. Pull the lever twice (2 clicks) to prime the OptiCaps®.
- 6. Unlock the gun (push button A) and remove the OptiCaps®.

Order information:

Harvard MTA Universal OptiCaps®		Harvard MTA Universal HandMix	t 8
2 OptiCaps [®] ea. 0.3 g, ea. packed in an aluminum pouch	7081502	1 g powder, 3 ml liquid, dosage spoon, mixing pad, spatula	7081507
		2 g powder, 4 ml liquid,	7081508
Harvard Applier OptiCaps®	7092000	dosage spoon, mixing pad, spatula	1001000

Harvard Distribution Partner.

10989_EN_03/22_A

Marke und Qualität seit 1892

Harvard Dental International GmbH Margaretenstr. 2 - 4, 15366 Hoppegarten, Germany Phone: + 49 (0) 30/99 28 978-0 + 49 (0) 30/99 28 978-19 Fax: info@harvard-dental-international.de

